

high-precision poultry portioning

Optimised yield Flexible shape & portion size

User-friendly software Hygienic & easy to clean



## Introduction


When MARELEC launched its first PORTIO back in 2008, it answered a growing demand in the food-processing market. The machine was first introduced for fish processing, but soon after, the three-camera version was developed for the meat industry. This was the start of a successful product line that quickly developed into dedicated versions that would soon be used worldwide in all segments of the fish, meat and poultry processing industries.

Today, we are proud to present a complete range of intelligent portion cutters including the waterjet. All models have been created with a customer-centric focus and are built using the extensive expertise we have gained in food processing since the early nineties.

We kindly invite you to browse through our brochure to find out more about the different PORTIO JET models, applications and our unique selling points. Our sales team is ready to answer any questions you may have.

Regardless of which PORTIO you need, choosing MARELEC - a worldwide leader in this technology - will ensure that you are working with a service-oriented company, one that listens to your specific needs and is a flexible partner with a human approach. We look forward to a mutually profitable cooperation!





# Unique Selling Points

#### 1 // OPTIMIZED YIELD

Combining MARELEC's proven vision technology with the PORTIO JET optimization software and state-of-the-art nozzles results in the highest possible yields.

#### 2 // FLEXIBLE CUTTING ALGORITHMS

The PORTIO JET optimization software calculates which cuts have priority over others to determine the cutting pattern that results in most value.

#### 3 // UNPARALLELED ACCURACY

The waterjet cutter PORTIO JET uses the latest well-known and proven vision technology. A 200Hz camera scans the chicken fillets or boneless leg meat and converts this into an exact copy in a 3D model.

#### 4 // MODULAR DESIGN FOR INCREASED CAPACITY

The base unit of our waterjet cutter consists of one scanning station and a module with two high-pressure cutting stations. This is called the PORTIO JET 2. Depending on customer needs, the PORTIO JET 2 can be extended with three additional modules, each with two high-pressure waterjet stations, resulting in eight cutting stations in total.

#### 5 // USER-FRIENDLY SOFTWARE INTERFACE

Intuitive programming of cutting patterns and fast and easy fine-tuning of the programs results in maximum yields. The cutting pattern is shown on the screen along with an indication of the thickness and the weight of every portion.

#### 6 // EXTREMELY HYGIENIC, EASY TO CLEAN

The waterjet cutter complies with the most stringent hygiene standards. The open structure of the portioning machine for poultry allows for the pressure washing and desinfecting of all interior and exterior surfaces. All cabinets with electrics and electronics have a unique drying system to prevent condensation building up, plus our dual-sealing concept on all doors.

#### 7 // SERVICE

MARELEC has built a very strong reputation for its after sales service. Our team of service engineers is available 24/7 to reply to your queries. All machines can be connected to the internet, which allows our service team to diagnose the status of the machine from our head office. This enables us to provide you with on-the-sport assistance.



## PORTIO JET

The PORTIO JET has been developed to maximize yields when cutting poultry fillets or deboned leg meat into predetermined shapes of fixed weight. The camera/laser combination scans to the highest accuracy, before the intelligent cutting algorithm calculates the optimal cutting pattern.

There is a list of predetermined cutting patterns programmed, from which parameters such as weight and size of the portions can be adapted. There is also a mode where the cutting pattern can be drawn on a scanned product to define specs.

Over 300 programs can be stored with a customized name, making it possible to switch cutting patterns within seconds. Multiple streams of products can be loaded next to each other on the 600mm/24" wide belt and work with multiple applications simultaneously.

Typical applications include cutting chicken fillets into fixed-weight portions, cubes or strips. Boneless leg meat can be trimmed down and portioned into fixed-weight portions, better known as steaks or thigh patty. Very popular patterns are strips or cubes, such as karaage, kakugiri or BLK.

The PORTIO JET is built in a modular way. It starts with the base module, in which all electronics, scanning and HMI are integrated. As standard, this base unit controls a module with two cutting stations. This combination is called PORTIO JET 2.

The standard unit can be extended into a series of modules, each with two high-pressure waterjet nozzles - up to four modules or eight stations in total. Thanks to the modular design, these extra stations can be added whenever your volumes require it.

The MATRIX J software collects all production data from the PORTIO JET, enabling it to generate production reports per shift or program and to trace changes at a machine level. MATRIX J software enables users to remotely create programs offline and monitor the machine status through an event log.




7


## Overview

### Applications & capacities

			PORTIO JET 2	PORTIO JET 4	PORTIO JET 6	PORTIO JET 8	
Product	Raw material	Application	Capacity				
	Fillets ≈ 250 gram	Cubes 15 g	> 500 kg/hour	> 1000 kg/hour	> 1500 kg/hour	> 2000 kg/hour	
		Cubes 30 g	> 1000 kg/hour	> 2000 kg/hour	> 3000 kg/hour	>4000 kg/hour	
		Strips 45 g	> 1500 kg/hour	> 3000 kg/hour	> 4500 kg/hour	> 6000 kg/hour	
	≈ 120 gram deboned thigh meat*	Thigh patty / steak 85 g	> 1000 kg/hour	> 2000 kg/hour	> 3000 kg/hour	> 4000 kg/hour	
	≈ 220 gram deboned whole leg meat*	Cubes / BLK 20 g	>700 kg/hour	> 1400 kg/hour	> 2100 kg/hour	> 2800 kg/hour	

\* With optional 6000 bar pump Specifications depend on product characteristics. Contact our sales team to find out the yield and capacity for your application.





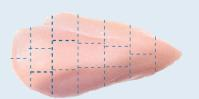



Scan to see the machine in action

### Cutting patterns

Half-breast Portions







Leg Meat



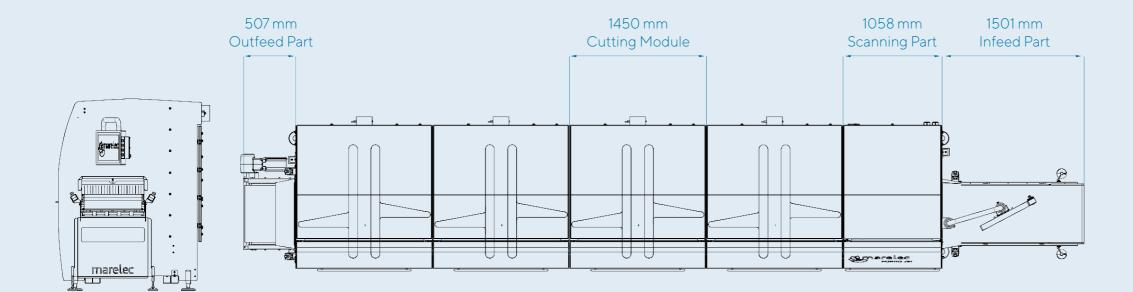





### Specifications

	PORTIO JET 2	PORTIO JET 4	PORTIO JET 6	PORTIO JET 8			
LxWxH	4550 x 1657 x 2031 mm / 179 x 65 x 80 inch	6000 x 1657 x 2031 mm / 236 x 65 x 80 inch	7450 x 1657 x 2031 mm / 293 x 65 x 80 inch	8900 x 1657 x 2031 mm / 350 x 65 x 80 inch			
Net weight	1500 kg	2000 kg 2500 kg		3000 kg			
Belt width	600 mm / 24 inch						
Cutting stations	2	4	6	8			
Belt speed	50 - 450 mm/s						
Power plug	3 x 400 VAC + N + PE 63A	3 x 400 VAC + N + PE 63A	3 x 400 VAC + N + PE 125A	3 x 400 VAC + N + PE 125A			
Power*	40 kW	40 kW	80 kW	80 kW			
Water consumption*	200 liter/hour	400 liter/hour	600 liter/hour	800 liter/hour			
Maximum pressure	standard: 3800 bar optional: 6000 bar						
User-definable programs**	299						

<sup>\*</sup> Depends on diameter of chosen nozzles. Contact our sales team to find out the power and water consumption for your application.
\*\* Available programs can be expanded upon request.













10 11



### SF Engineering

Ireland +353 71 9163334

UK +44 1487 740131

Email: info@sfengineering.net

Visit: sfengineering.net



In partnership with:

MARELEC Food Technologies

Redanweg 15 - 8620 Nieuwpoort - Belgium

T +32 58 222 111

sales@marelec.com